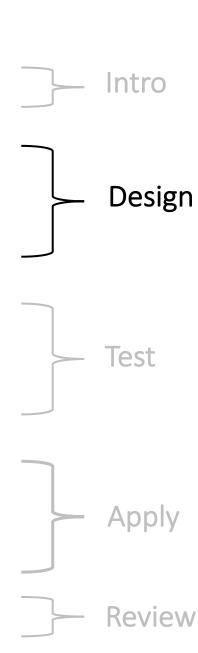


Module Outline

- M2D1: Environmental heavy metal contamination
- M2D2: Model system target selection and engineering approach
- M2D3: Model system choosing a chassis host
- M2D4: Screening a system—high throughput vs functional screens
- M2D5: Analysis of elemental metals laboratory and field approaches
- M2D6: Applying remediation strategies—advantages and pitfalls
- M2D7: Engineering a problem-specific bioremediation solution
- M2D8: Comm Lab



Lecture overview

- Engineered bioremediation system
 - Modified transporter
 - Host to express transporter
- Chassis is the host cell used to house and support engineered biological material
 - replication machinery
 - metabolic resources
- Common organism hosts for bioremediation
 - Cyanobacteria
 - Microalgae
 - Yeast



What do you want from a chassis?

What do you want from a chassis?

Biological relevance

 Has relevant endogenous machinery

Genetically tractable

 Straightforward protocols for genetic manipulation

- Laboratory strains of bacteria/cells/animals
 highly genetically tractable
 - Environmental strains
 less so, but possible

Economically viable

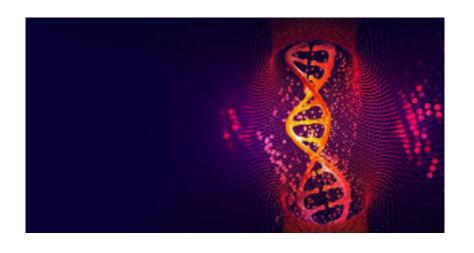
- Scalable
 - Relatively rapid growth
 - Resource usage

Able to thrive without extensive assistance

Additional useful host features

- Robust growth
 - Support production of non-native proteins
 - Increased survival rates
- Able to operate under non-ideal conditions
 - temperature range
 - pH range
 - low resource availability
- Well characterized
 - genome
 - growing conditions
 - pathogenicity
 - DNA delivery tools





Single-cell organisms for bioremediation

Natural defense mechanisms against heavy metal toxicity that can be utilized for bioremediation

- Defenses most useful to modulate for remediation
 - Metal transformation
 - Metal sequestration

- Good chassis hosts for remediation due to natural defenses
 - Bacteria
 - Microalgae
 - Yeast

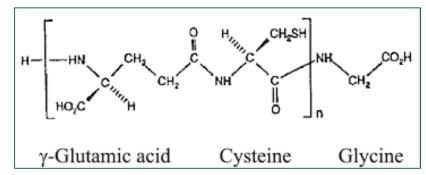
Metal transformation by bioremediation hosts

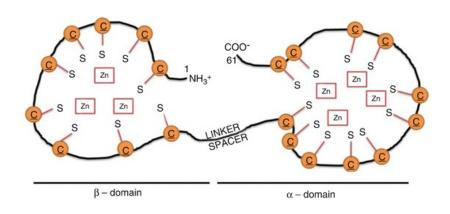
Oxidation, reduction, methylation of metal to less toxic form

- Example: Cr(VI) and Cr(III) are the most stable oxidation states of chromium
 - Cr(VI) is most toxic but is reduced to Cr(III) by chromium reductase enzyme or interaction with intracellular reducing agents

Chelation by cysteine-rich polypeptides

- Phytochelatins
 - Enzymatically synthesized from glutathione
- Metallothioneins
 - Gene-encoded
 - Contain two cysteine-rich metal binding domains





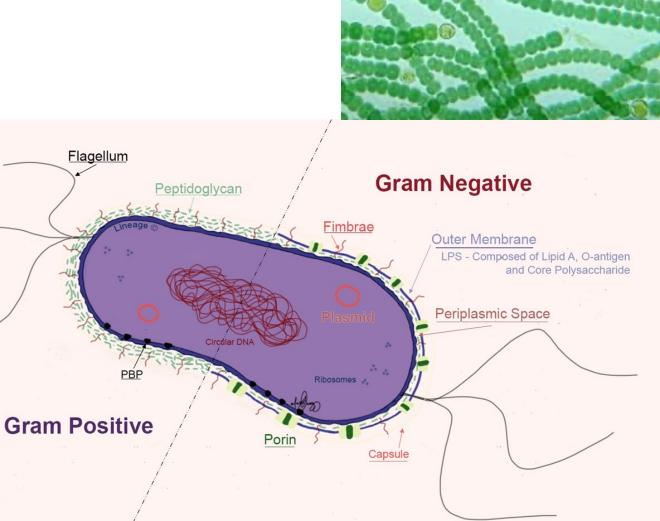
Metal sequestration

- Adsorption to the cell surface can be mediated by
 - Binding of heavy metal cations with negatively charged groups
 - Interactions with polysaccharides
 - Interactions with proteins containing carboxyl, hydroxyl, carbonyl, amide functional groups

- Accumulation in an intracellular vesicle
 - GSH-conjugated metals can be transported into cell vacuoles by ATP-Binding Cassette (ABC) transporters for sequestration

Cyanobacteria

- Gram negative bacteria
 - prokaryotes
- Undergoes photosynthesis
- Grows in soil and water
 - Can produce biofilm matrix to group bacterial cells together or to a surface
- Has metal transporters, but lacks the specificity of other host organisms

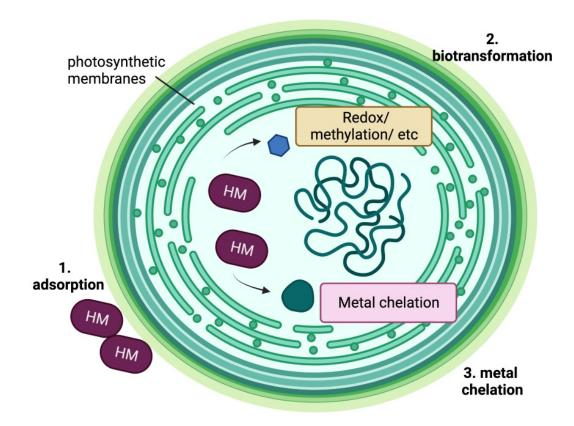


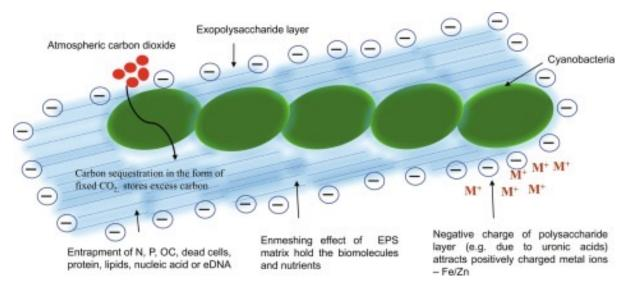
Cyanobacteria in bioremediation

- EPS-mediation adsorption
 - Extracellular Polymeric Substances
 - Can be live or dead for adsorption

- MT and PC
 - metal chelation

Biotransformation machinery



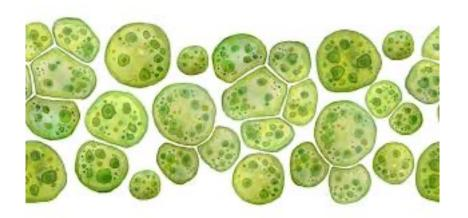


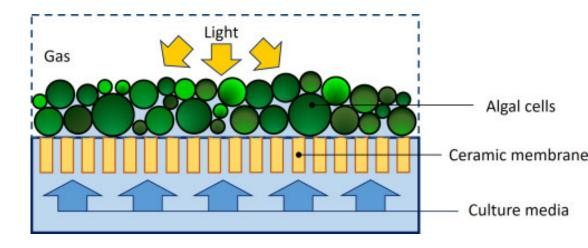
Microalgae

Single cell eukaryote



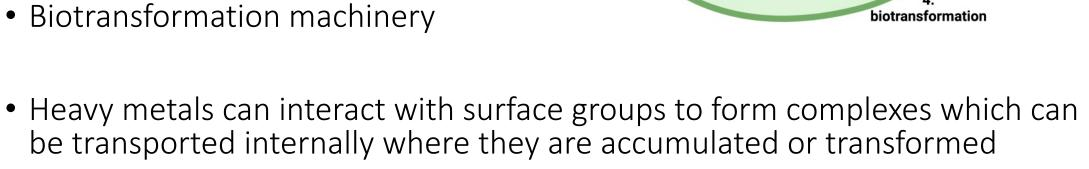
- Can form biofilm to attach to a surface
 - reduces resources requirements for growth

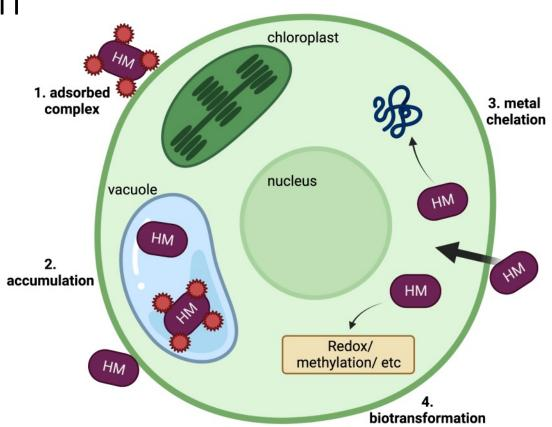




 Some membrane transporters for metals, but not the complexity/diversity of yeast Microalgae in bioremediation

- MT and PC
 - metal chelation
- Vacuole
 - bioaccumulation
- Adsorption
- Biotransformation machinery





Yeast

- Single-cell eukaryote
 - fungi
 - Saccharomyces cerevisiae
- Widely studied and genetically tractable

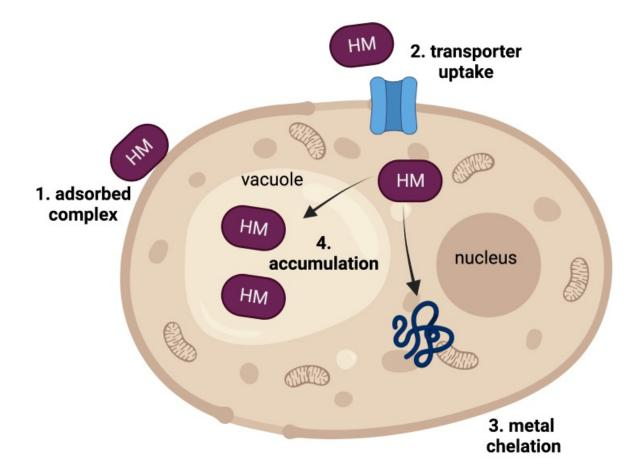


- S. cerevisae is generally considered non-pathogenic and safe
- Slower growth rate than bacteria or algae



Yeast in bioremediation

- Adsorption
- Specific metal transporters
- MT and PC
 - metal chelation
- Vacuole
 - bioaccumulation
- Some biotransformation machinery





Take home message: find the right host

- Any of these cell types can be a chassis host for your bioremediation system
 - Depends on the environment you want to work with and the cell machinery you need
- A target for modification is selected to balance desired and undesired effects

 A chassis host needs to be able to support your genetically engineered material while also functioning in the desired environment

What are you doing in lab today

